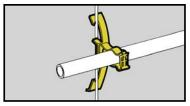
Conduit & cable



Guide-Rite[™] Conduit To Rod Fasteners

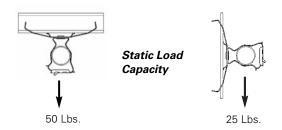
c(UL)us



- Assemblies support ¹/2", ³/4" and 1"conduit.
- W2 series attaches to ¹/8" thru ³/8" flanges or #12 wire thru ¹/4" plain or threaded rod.
- W6 series attaches to ³/8" thru ⁷/16" flanges or ³/8" plain or threaded rod.

UPC/Part Number	Catalog Number	Conduit Size EMT/Rigid	Box Qty.
78101118540	BG-8-12-W2	1/2", 3/4"	100
78101118640	BG-16-W2	1"	100
78101195519	BG-8-12-W6	1/2", 3/4"	100
78101195520	BG-16-W6	1"	100

Patent #4958792



Note: An independent means of support is required by NEC Article 300.11. Refer to pages 221-222 for additional support methods.

Read safety/installation instruction sheets in packages before use.

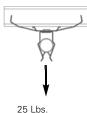
Conduit & cable

- Assemblies support ¹/2", ³/4" and 1" conduit.
- W2 series attaches to 1/8" thru 3/8" flanges or #12 wire thru 1/4" plain or threaded rod.
- W6 series attaches to ³/8" thru ⁷/16" flanges or ³/8" plain or threaded rod.

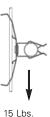
Push-Type Conduit To Rod Fasteners



UPC/Part Number	Catalog Number	Conduit Size	Box Qty.
78101119325	BP-8-W2	¹ /2" EMT	100
78101119420	BP-12-W2	³ /4" EMT or ¹ /2" IMC. Rigid	100
78101119505	BP-16-W2	1" EMT or ³ /4" IMC, Rigid	100
78101195521	BP-8-W6	¹ /2" EMT	100
78101195522	BP-12-W6	³ /4" EMT or ¹ /2" IMC. Rigid	100
78101195523	BP-16-W6	1" EMT or ³ /4" IMC, Rigid	100



Ultimate Static Load Capacity



Note: An independent means of support is required by NEC Article 300.11. Refer to pages 221-222 for additional support methods.

Read safety/installation instruction sheets in packages before use.